# **CT Series Low Current AC**



#### **Overview**

The CT Series Low Alternating Current Sensors can be used to detect very low current levels and for overcurrent protection in electronic appliances.

## **Applications**

Typical applications include overcurrent detection in microcontroller-based equipment, refrigerators, air conditioners, inductive heating, servo motors, inverters, UPSs and SMPS.

## **Benefits**

- · High sensitivity
- · High performance
- · Compact and lightweight
- · Mountable on printed circuit boards

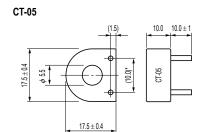


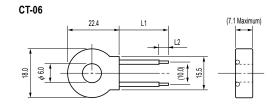
# **Ordering Information**

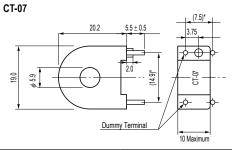
CT-	06-	50	
Series	Shape Classification	Number of Turns	
СТ	05 06 07	Blank (CT-05 only) = 500 turns 50 = 500 turns 100 = 1,000 turns	



#### **Dimensions in mm**



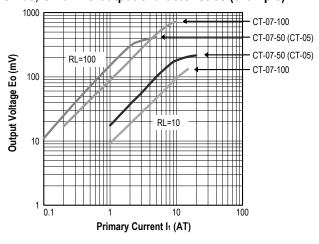




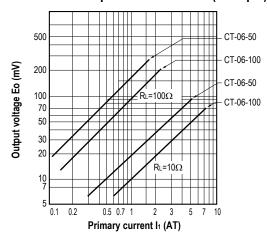
Product Name	L1 (±5)	L2 (±2)
CT-06-50	56.0	4.0
CT-06-100	85.0	5.0

# **Output Characteristics**

#### CT-05, CT-07 AC output characteristics (example)

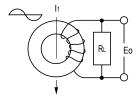


#### CT-06 AC output characteristics (example)





## **Measuring Circut**



 $\begin{array}{ll} \text{I1} & : \text{Primary current (AT)} \\ \text{RL} & : \text{Load resistance } (\Omega) \\ \text{Eo} & : \text{Output voltage } (\text{mV}_{\text{ms}}) \end{array}$ 

## **Environmental Compliance**

All CT sensors are RoHS compliant.

## **Table 1 – Ratings & Part Number Reference**

Part Number	Turns	Core	Lead Wires	Material
CT-05	500	Permalloy	φ0.6 mm pin connectors	Phenolic resin case, epoxy-filled
CT-06-50	500	Permalloy	Polyethylene sheath φ0.5 mm single wire	Phenolic resin case, silicon-filled
CT-06-100	1,000	Permalloy	Polyethylene sheath φ0.5 mm single wire	Phenolic resin case, silicon-filled
CT-07-50	500	Permalloy	φ0.8 mm pin connectors	Phenolic resin case, epoxy-filled
CT-07-100	1,000	Permalloy	φ0.8 mm pin connectors	Phenolic resin case, epoxy-filled

## **Precautions**

#### **Before Using Low Alternating Current Sensors**

- Do NOT drop or apply any other mechanical stress.
- Preliminary study is required when heating by current conduction.
- Do NOT use the Low Alternating Current Sensors opened between secondary output terminals. Heat build-up in the magnetic core may occur, resulting in damages to the parts by melting of the coil.



# **KEMET Corporation World Headquarters**

2835 KEMET Way Simpsonville, SC 29681

Mailing Address: P.O. Box 5928 Greenville, SC 29606

www.kemet.com Tel: 864-963-6300 Fax: 864-963-6521

Corporate Offices Fort Lauderdale, FL Tel: 954-766-2800

#### **North America**

#### Northeast

Wilmington, MA Tel: 978-658-1663

#### Southeast

Lake Mary, FL Tel: 407-855-8886

## Central

Novi, MI

Tel: 248-994-1030

Irving, TX

Tel: 972-915-6041

#### West

Milpitas, CA Tel: 408-433-9950

#### Mexico

Guadalajara, Jalisco Tel: 52-33-3123-2141

## **Europe**

Southern Europe Sasso Marconi, Italy Tel: 39-051-939111

Skopje, Macedonia Tel: 389-2-55-14-623

# Central Europe

Landsberg, Germany Tel: 49-8191-3350800

Kamen, Germany Tel: 49-2307-438110

#### Northern Europe

Wyboston, United Kingdom Tel: 44-1480-273082

Espoo, Finland Tel: 358-9-5406-5000

#### **Asia**

#### **Northeast Asia**

Hong Kong

Tel: 852-2305-1168

Shenzhen, China Tel: 86-755-2518-1306

Beijing, China

Tel: 86-10-5877-1075

Shanghai, China Tel: 86-21-6447-0707

Seoul, South Korea Tel: 82-2-6294-0550

Taipei, Taiwan

Tel: 886-2-27528585

#### **Southeast Asia**

Singapore

Tel: 65-6701-8033

Penang, Malaysia Tel: 60-4-6430200

Bangalore, India Tel: 91-806-53-76817

Note: KEMET reserves the right to modify minor details of internal and external construction at any time in the interest of product improvement. KEMET does not assume any responsibility for infringement that might result from the use of KEMET Capacitors in potential circuit designs. KEMET is a registered trademark of KEMET Electronics Corporation.



#### **Disclaimer**

This product has been made available through a Private Label Agreement and a Development and Cross-Licensing Agreement between KEMET and NEC TOKIN to expand market and product offerings for both companies and their respective customers. For more information, please visit http://www.kemet.com/nectokin.

All product specifications, statements, information and data (collectively, the "Information") in this datasheet are subject to change. The customer is responsible for checking and verifying the extent to which the Information contained in this publication is applicable to an order at the time the order is placed.

All Information given herein is believed to be accurate and reliable, but it is presented without guarantee, warranty, or responsibility of any kind, expressed or implied.

Statements of suitability for certain applications are based on KEMET Electronics Corporation's ("KEMET") knowledge of typical operating conditions for such applications, but are not intended to constitute – and KEMET specifically disclaims – any warranty concerning suitability for a specific customer application or use. The Information is intended for use only by customers who have the requisite experience and capability to determine the correct products for their application. Any technical advice inferred from this Information or otherwise provided by KEMET with reference to the use of KEMET's products is given gratis, and KEMET assumes no obligation or liability for the advice given or results obtained.

Although KEMET designs and manufactures its products to the most stringent quality and safety standards, given the current state of the art, isolated component failures may still occur. Accordingly, customer applications which require a high degree of reliability or safety should employ suitable designs or other safeguards (such as installation of protective circuitry or redundancies) in order to ensure that the failure of an electrical component does not result in a risk of personal injury or property damage.

Although all product—related warnings, cautions and notes must be observed, the customer should not assume that all safety measures are indicted or that other measures may not be required.